



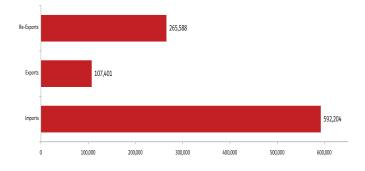
# **Non-Oil Foreign Trade**

## Till Third Quarter 2017\_ Emirate of Dubai

Non-Oil Foreign Trade reaches 965 Billion AED Till Third Quarter 2017

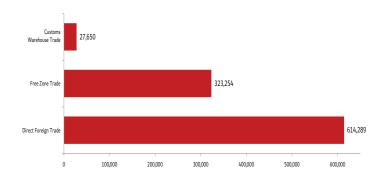
## Foreign Trade by Type

- Foreign Trade Imports amounted 592,204 Million AED Till Third Quarter 2017, with contribution of 61.4%.
- Foreign Trade Exports amounted 107,401 Million AED Till Third Quarter 2017, with contribution of 11.1%.
- Foreign Trade Re-Exports amounted 265,588 Million AED Till Third Quarter 2017, with contribution of 27.5%.



#### Foreign Trade by Zone

- Direct Foreign Trade amounted 614,289 Million AED Till Third Quarter 2017, with contribution of 63.6%.
- Free Zone Trade amounted 323,254 Million AED Till Third Quarter 2017, with contribution of 33.5%.
- Custom Warehouse Trade amounted 27,650 Million AED Till Third Quarter 2017, with contribution of 2.9%.



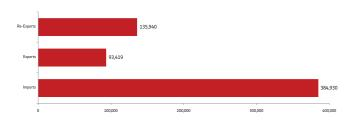
1



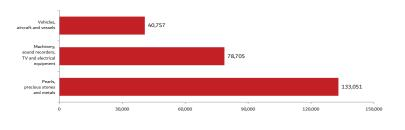


### **Direct Foreign Trade**

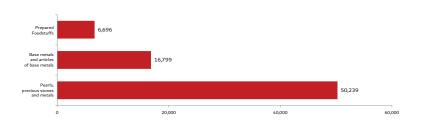
- Direct Foreign Trade Imports amounted 384,930 Million AED Till Third Quarter 2017, with contribution of 62.7%.
- Direct Foreign Trade Exports amounted 93,419 Million AED Till Third Quarter 2017, with contribution of 15.2%.
- Direct Foreign Trade Re-Exports amounted 135,940 Million AED Till Third Quarter 2017, with contribution of 22.1%.
- Till Third Quarter 2017, Pearls, precious stones and metals obtain the lead in Imports with amount of 133,051 Million AED and contribution of 34.6%, then Machinery, sound recorders, TV and electrical equipment amounted to 78,705 Million AED with contribution of 20.4%, followed by Vehicles, aircraft and vessels amounted to 40,757 Million AED with contribution of 10.6%.
- Till Third Quarter 2017, Pearls, precious stones and metals obtain the lead in Exports with amount of 50,239 Million AED and contribution of 53.8%, then Base metals and articles of base metals amounted to 16,799 Million AED with contribution of 18.0%, followed by Prepared foodstuffs amounted to 6,696 Million AED with contribution of 7.2%.
- Till Third Quarter 2017, Pearls, precious stones and metals obtain the lead in Re-Export with amount of 51,078 Million AED and contribution of 37.6%, then Machinery, sound recorders, TV and electrical equipment amounted to 31,652 Million AED with contribution of 23.3%, followed by Vehicles, aircraft and vessels amounted to 26,101 Million AED with contribution of 19.2%.



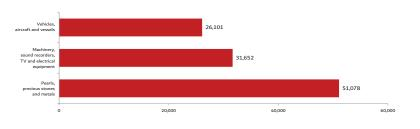
The most outstanding sections in Direct Foreign Trade Imports (value in Million)



The most outstanding sections in Direct Foreign Trade Exports (value in Million)



The most outstanding sections in Direct Foreign Trade Re-Exports (value in Million)

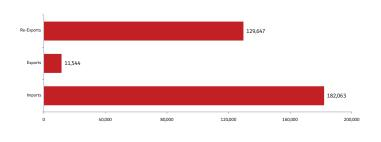




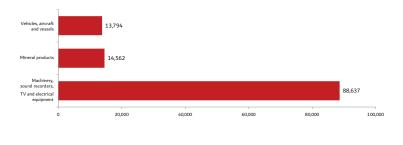


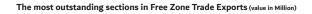
## Free Zone Trade

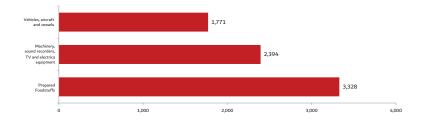
- Imports amounted to 182,063 Million AED and contributed 56.3% of Free Zone Trade Till Third Quarter 2017.
- Exports amounted to 11,544 Million AED and contributed 3.6% of Free Zone Trade in Till Third Ouarter 2017.
- Re-Exports amounted to 129,647 Million AED and contributed 40.1% of Free Zone Trade Till Third Quarter 2017.
- Till Third Quarter 2017, Machinery, sound recorders, TV and electrical equipment obtain the lead in Imports of Free Zone Trade with amount of 88,637 Million AED and contribution of 48.7%, then Mineral products amounted to 14,562 Million AED with contribution of 8.0%, followed by Vehicles, aircraft and vessels amounted to 13,794 Million AED and contribution of 7.6%.
- Till Third Quarter 2017, Prepared foodstuffs obtain the lead in Exports of Free Zone Trade with amount of 3,328 Million AED and contribution of 28.8%, then Machinery, sound recorders, TV and electrical equipment amounted to 2,394 Million AED with contribution of 20.7%, followed by Vehicles, aircraft and vessels amounted to 1,771 Million AED and contribution of 15.3%.
- Till Third Quarter 2017, Machinery, sound recorders, TV and electrical equipment obtain the lead in Re-Export of Free Zone Trade with amount of 71,652 Million AED and contribution of 55.3%, then Vehicles, aircraft and vessels amounted to 9,889 Million AED with contribution of 7.6%, followed by Mineral products amounted to 8,977 Million AED and contribution of 6.9%.



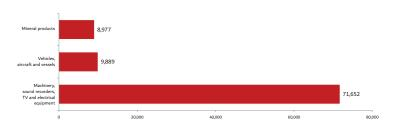
The most outstanding sections in Free Zone Trade Imports (value in Million)







The most outstanding sections in Free Zone Trade Re-Exports (value in Million)



3

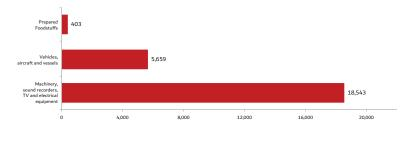


#### **Custom Warehouse Trade**

- Imports amounted to 25,211 Million AED and contributed 91.2% of Custom Warehouse Trade Till Third Quarter 2017.
- Exports amounted to 2,439 Million AED and contributed 8.8% of Custom Warehouse Trade Till Third Quarter 2017.
- Till Third Quarter 2017, Machinery, sound recorders, TV and electrical equipment obtain the lead in Imports of Custom Warehouse Trade with amount of 18,543 Million AED and contribution of 73.6%, then Vehicles, aircraft and vessels amounted to 5,659 Million AED with contribution of 22.4%, followed by Prepared foodstuffs amounted to 403 Million AED and contribution of 1.6%.
- Till Third Quarter 2017, Vehicles, aircraft and vessels obtain the lead in Exports of Custom Warehouse Trade with amount of 962 Million AED and contribution of 39.4%, then Machinery, sound recorders, TV and electrical equipment amounted to 900 Million AED with contribution of 36.9%, followed by Prepared foodstuffs amounted to 382 Million AED and contribution of 15.6%.

Experts 2,439

The most outstanding sections in Custom Warehouse Trade Imports (value in Million)



The most outstanding sections in Custom Warehouse Trade Exports (value in Million)

